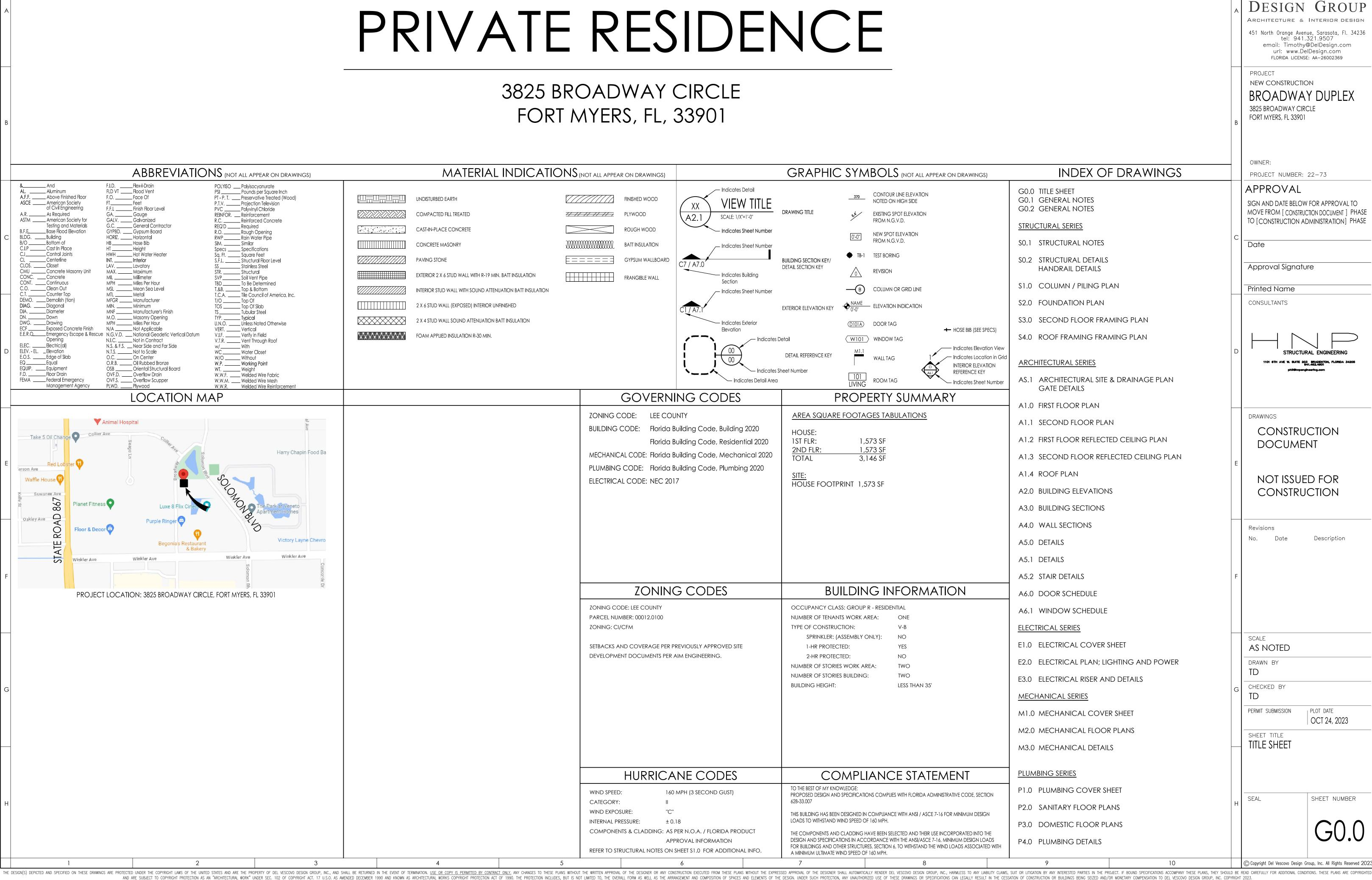
10

DEL VESCOVO



RESIDENTIAL NOTES PARTITION NOTES GENERAL NOTES DEL VESCOVO MILLWORK NOTES PAINT AND WALL COVERING NOTES 1. THE GENERAL CONTRACTOR SHALL PROVIDE AND INSTALL ALL PARTITIONS DESIGNATED ON THESE DOCUMENTS HAVE BEEN PREPARED EXPRESSLY FOR USE BY ARCHITECTURAL PLANS. 1. THE GENERAL CONTRACTOR SHALL CLOSELY COORDINATE HIS WORK WITH THAT OF THE CONTRACTOR. PAINT AND WALL COVERING NOTES, UNLESS OTHERWISE SPECIFIED, ALL AREAS ARE TO BE PAINTED IN SOLELY FOR THE PURPOSE FOR A NEW TWO STORY RESIDENTIAL BUILDING PROVIDED AT THE SPECIFIC LOCATION ACCORDANCE WITH FINISH PLANS. MENTIONED ON TITLE SHEET. ARCHITECTURE & INTERIOR DESIGN ALL "INSTALLED" CABINETS/COUNTERS SHALL BE SCRIBED TO WALL OR CEILING. CABINET CONTRACTOR SHALL UNLESS OTHERWISE NOTED, ALL DIMENSIONS FOR PARTITIONS ARE FROM STRUCTURAL FACE TO CHECK JOB PROGRESS AND COORDINATE WITH OTHER TRADES INVOLVED. WALLS SHALL INCLUDE SURFACES FROM FLOOR TO CEILING, INCLUDING PILASTERS, FACIAS, JAMBS BUCKS, 451 North Orange Avenue, Sarasota, Fl. 34236 tel: 941.321.9507 ANY ADDITIONAL USE OF THESE DOCUMENTS FOR ANY REASON OTHER THAN THAT MENTIONED ABOVE MUST BE STRUCTURAL FACE ALL HEIGHTS ARE REVEALS, RETURNS, AND ALL VERTICAL SURFACES NOT INCLUDED IN CEILING. AUTHORIZED IN WRITING BY DEL VESCOVO DESIGN GROUP, INC. (THE COPYRIGHT HOLDER). FROM THE TOP OF THE FINISHED FLOOR. email: Timothy@DelDesign.com ALL CABINET/COUNTER FINISHES SHALL BE AS NOTED ON THE DETAILS DRAWINGS CONCERNED. url: www.DelDesign.com 3. PAINT COLORS SHALL BE SPECIFIED BY THE ARCHITECT. THE GENERAL CONTRACTOR SHALL SUBMIT 3 SAMPLES THE TERM "CONTRACTOR" IN THE PLANS SHALL REFER TO THE GENERAL CONTRACTOR. THE TERMS "CLIENT", TENANT" FLORIDA LICENSE: AA-26002369 WALLS SHOWN ALIGNED WITH BASE BUILDING STRUCTURE SHALL BE FLUSH AND SMOOTH WITH BASE THE CONTRACTOR SHALL SUBMIT SHOP DRAWINGS AND SAMPLES TO THE ARCHITECT/DESIGNER FOR APPROVAL (12" X 12") FOR REVIEW BY THE ARCHITECT/DESIGNER. AND "OWNER" IN THE PLANS SHALL REFER TO BUILDING STRUCTURE UNLESS OTHERWISE NOTED. PRIOR TO THE FABRICATION OF SUCH MILLWORK... IT SHALL BE THE RESPONSIBILITY OF THE GENERAL CONTRACTOR TO COORDINATE THE SUBCONTRACTOR WORK 4. ALL WALLS AND CEILINGS SHALL BE PROPERLY PREPARED, SPACKLE, SANDED, ETC. TO PROVIDE A SMOOTH FINISH WITH THESE PROJECT DOCUMENTS. **NEW CONSTRUCTION** THE CONTRACTOR SHALL CHECK AND VERIFY ALL DIMENSIONS AT THE JOB SITE. THE GENERAL CONTRACTOR SHALL USE CORNER BEADS AT ALL EXPOSED CORNERS AND EXPOSED AND SURFACE READY FOR PRIME AND PAINT. ENDS IN PLASTER AND DRYWALL PARTITIONS. **BROADWAY DUPLEX** THESE DRAWINGS REFLECT THE CLIENT'S DESIGN INTENT AS OF THE CONTRACTOR SHALL PROVIDE RUBBER BUMPERS ON ALL WOOD DOORS. ALL WOOD SHELVING AND PAINTED DOORS SHALL RECEIVE PRIMING, SANDING, BASE COAT AND ONE FULL COAT of Semi-gloss enamel free of Brush Marks, unless otherwise noted. Wood shelving shall receive a 3825 BROADWAY CIRCLE THESE DRAWINGS, AS LISTED IN THE DRAWING INDEX, ALONG WITH THE SPECIFICATIONS & CONTRACT FOR ALL PARTITIONS SHALL BE ANCHORED FIRMLY AS PER MANUFACTURERS SPECIFICATIONS AND AS SPECIALTY PAINT MADE FOR WOOD SHELVING. WHERE MEMBERS ARE MITERED OR BUTTED, THEY SHALL BE JOINED AND SECURED IN A MANNER TO INSURE AGAINST FORT MYERS, FL 33901 CONSTRUCTION, CONSTITUTE THE INSTRUMENTS OF SERVICE AND ARE CONSIDERED A SINGLE ENTITY. THE REQUIRED BY STATE AND LOCAL CODES. THE JOINT OPENING. CONTRACTOR IS THEREFORE BOUND BY ALL INFORMATION INCLUDED. THE CONTRACTOR SHALL REMOVE ALL ELECTRICAL SWITCH PLATES AND OUTLET PLATES, SURFACE HARDWARE, ETC., THE GENERAL CONTRACTOR SHALL PROVIDE AND INSTALL ALL ACCESS PANELS AS REQUIRED FOR ALL FINISHED WORK SHALL, AS FAR AS PRACTICAL, BE ASSEMBLED AND FINISHED IN THE SHOP AND DELIVERED TO PRIOR TO PAINTING, PROTECTING AND REPLACING SAME WHEN PAINTING HAS BEEN COMPLETED. HE SHALL ONLY DRAWINGS MARKED "ISSUED FOR CONSTRUCTION" BY DEL VESCOVO DESIGN GROUP, INC. SHALL BE USED AS MECHANICAL, ELECTRICAL AND PLUMBING INSTALLATIONS PER LOCAL BUILDING CODES. LOCATIONS THE BUILDING READY TO ERECT IN PLACE. REMOVE ALL PAINT FROM WHERE IT HAS SPILLED, SPLASHED OR SPLATTERED ON SURFACES, INCLUDING BUT NOT A BASIS FOR CONSTRUCTION. SHALL BE COORDINATED WITH THE CLIENT'S CONSTRUCTION PROJECT MANAGER PRIOR TO FINAL LIMITED TO LIGHT FIXTURES, DIFFUSERS, REGISTERS AND SLAB FITTINGS, ETC. ALL THE WORK SHALL BE FABRICATED, ASSEMBLED, FINISHED AND ERECTED TO MEET CURRENT WIC STANDARDS. INSTALLATION. COORDINATE WITH DEL VESCOVO DESIGN GROUP, INC. FOR STAGING AND REFUSE REMOVAL PRIOR TO SIGNING THE CONTRACTOR SHALL USE THE PAINT AS SPECIFIED IN COLORS AND FINISHES SELECTED BY THE ARCHITECT. HE THE CONTRACT FOR CONSTRUCTION. ANY ADJUSTMENT IN THE CONTRACT AMOUNT OR DURATION DUE TO CLIENT'S ALL MILLWORK SHOP DRAWINGS ARE TO CALL OUT ALL MATERIALS AND FINISHES. ALL JOINTS, CORNERS AND EDGES PROJECT NUMBER: 22-73 SHALL PROPERLY PREPARE ALL SURFACES TO RECEIVE ONE (1) PRIME COAT, ONE (1) BASE COAT AND TWO (2) DRYWALL: UNLESS NOTED OTHERWISE, LEVEL 5 FINISH REQUIRED THROUGHOUT PROJECT SCOPE OF REQUIREMENTS SHALL BE MADE PRIOR TO CONTRACT EXECUTION. ARE TO BE DETAILED IN INDIVIDUAL DETAILS. ALL DIMENSIONS, CRITICAL OR OTHERWISE, ARE TO BE CALLED OUT ON FINISH COAST OF PAINT IN COLOR SELECTED BY THE ARCHITECT/DESIGNER. WORK AREA (WALLS, SOFFITS, ETC) ALL JOINTS AND INTERIOR ANGLES SHALL BE TAPED EMBEDDED IN APPROVAL THE SHOP DRAWINGS. THE ARCHITECT/DESIGNER WILL NOT REVIEW DRAWINGS WHICH ARE INCOMPLETE AND ALL ITEMS SHOWN SHALL BE PROVIDED & INSTALLED BY G.C. UNLESS NOTED OTHERWISE JOINT COMPOUND AND TWO COATS OF JOINT COMPOUND APPLIED OVER ALL JOINTS, ANGLES, SHOW MINIMAL DETAILING. THE CONTRACTOR SHALL EXAMINE ALL AREAS OF CONSTRUCTION AFTER COMPLETION OF WORK BY ALL TRADES FASTENER HEADS, AND ACCESSORIES. ALL JOINT COMPOUND SHALL BE SMOOTH AND FREE OF TOOL SIGN AND DATE BELOW FOR APPROVAL TO (INCLUDING TELEPHONE INSTALLATION, FLOORING, ETC.) AND INDICATE ALL NECESSARY "TOUCH-UP" PAINTING DO NOT SCALE DRAWINGS - WRITTEN DIMENSIONS TAKE PRECEDENT, LARGE SCALE DRAWINGS TAKE PRECEDENCE MARKS AND RIDGES. MOVE FROM [CONSTRUCTION DOCUMENT] PHASE 11. COORDINATION OF MILLWORK, STONE, OR OTHER SPECIALTY CONTRACTORS IS THE RESPONSIBILITY OF THE AND/OR PATCHING. OVER SMALL SCALE DRAWINGS. DETAILS TAKE PRECEDENCE OVER ALL. GENERAL CONTRACTOR. TO [CONSTRUCTION ADMINISTRATION] PHASE IT IS THE INTENT OF THE DRAWINGS THAT ALL EXPOSED SURFACES RECEIVE FINISHES AS INDICATED ON THE THE CONTRACTOR SHALL FIELD VERIFY ALL EXISTING DIMENSIONS AND CONDITIONS PRIOR TO BID AND ALL MILLWORK, SPECIAL PRODUCTS, AND SPECIAL ASSEMBLIES ARE SUBJECT TO SUBMITTAL AND SHOP DRAWINGS DRAWINGS OR IN THE SPECIFICATIONS UNLESS SPECIFICALLY NOTED OTHERWISE. ANY SURFACES WHICH DO NOT CONSTRUCTION. CONTRACTOR SHALL NOTIFY ARCHITECT IMMEDIATELY OF ANY DISCREPANCIES OR OMISSIONS REVIEW. SHOP DRAWINGS AND SUBMITTAL'S SHALL NOT BE WAIVED UNLESS WRITTEN PERMISSION TO DO SO IS GIVEN HAVE A SPECIFIC FINISH NOTED OR ARE NOTED TO REMAIN UNFINISHED SHALL BE BROUGHT TO THE ATTENTION OF Date PRIOR TO PROCEEDING WITH ANY WORK. BY THE ARCHITECT. THE ARCHITECT'S REVIEW OF SHOP DRAWINGS SHALL BE LIMITED TO THE REVIEW OF THE INITIAL THE ARCHITECT AND FINISHED PER THE ARCHITECT'S INSTRUCTION. SHOP DRAWING PLUS ONE REVIEW OF ANY REVISIONS REQUIRED THERETO. SHOULD THE ARCHITECT BE REQUIRED TO FOR BIDDING PURPOSES; WHERE CONFLICTS EXIST BETWEEN DRAWING DETAILS & SPECIFICATIONS, THE MORE REVIEW A RESPECTIVE SHOP DRAWING FOR A THIRD TIME, SUCH TIME SPENT BY THE ARCHITECT WILL BE CHARGED PAINT FRONT SIDE, BACK SIDE AND DOOR EDGES AT STRIKE SIDE AND HINGE SIDE. LEAVE TOP AND BOTTOM Approval Signature STRINGENT SPECIFICATION SHALL APPLY. TO THE RESPECTIVE SUB-CONTRACTOR. UNPAINTED TO PREVENT WARPING. PRIOR TO SUBMITTING A BID, ALL CONTRACTORS SHALL VISIT THE SITE TO FAMILIARIZE THEMSELVES WITH EXISTING ALL STANDARD WALL BACKING FOR CASEWORK, TOILET ACCESSORIES, HANGING WALL EQUIPMENT, ETC., SHALL BE PAINT ALL ACCESS PANELS TO MATCH CEILING FINISH. Printed Name CONDITIONS AND THE NATURE AND SCOPE OF THE WORK. THE SUBMISSION OF A BID SHALL BE CONSTRUED AS PLYWOOD BACKING (BLOCKING). EVIDENCE THAT SUCH A SITE VISIT HAS BEEN MADE, AND LATER CLAIMS FOR LABOR, EQUIPMENT OR MATERIALS 12. CLOSET WALL SURFACES ARE TO BE PAINTED TO MATCH THE COLOR OF THE ADJACENT OUTSIDE WALL SURFACES. CONSULTANTS REQUIRED FOR DIFFICULTIES ENCOUNTERED, WHICH COULD HAVE BEEN FORESEEN HAD SUCH AN EXAMINATION BEEN 14. DOOR AND DRAWER PULL HARDWARE SAMPLES ARE TO BE SUBMITTED TO THE ARCHITECT/DESIGNER FOR MADE, WILL NOT BE RECOGNIZED. CHANGE ORDERS WILL NOT BE SANCTIONED FOR CONTRACTOR'S WANT OF APPROVAL PRIOR TO INSTALLATION. KNOWLEDGE. **DOOR NOTES** 15. ALL ACTIVE DOOR PANELS SHALL OPEN IN A MANNER AS TO NOT INTERFERE OR BE INTERFERED WITH ADJACENT THE GENERAL CONTRACTOR SHALL OBTAIN AND PAY FOR ALL THE LEGALLY REQUIRED APPROVAL AND PERMITS MILLWORK ELEMENTS, CONSTRUCTION COMPONENTS OR APPLIANCES. ANY DISCREPANCIES OR CONFLICTS WITH NECESSARY AS PROVIDED FOR THOSE AGENCIES HAVING JURISDICTION FOR THE EXECUTION AND COMPLETION OF THE GENERAL CONTRACTOR SHALL PROVIDE AND INSTALL REQUIRED BUCKS AND ASSEMBLIES AS SHOWN ON PROPER OPENING OF DOORS DUE TO MILLWORK PROJECTIONS, APPLIANCE S, OR OTHER INFERENCE OBJECTS THE CONSTRUCTION. ALL AS DEPICTED AND SPECIFIED ON THE CONSTRUCTION DOCUMENTS. ARCHITECTURAL DRAWINGS UNLESS OTHERWISE NOTED. SHALL BE IMMEDIATELY REPORTED IN WRITING TO THE ARCHITECT/DESIGNER. 1101 6TH AVE W. SUITE 203 BRADENTON, FLORIDA 34205 941.462.4901 ALL WORK PERFORMED BY THE CONTRACTOR / SUB-CONTRACTOR SHALL CONFORM TO THE REQUIREMENTS OF THE 2. THE GENERAL CONTRACTOR SHALL PROVIDE AND INSTALL DOORS AS SPECIFIED ON THE ARCHITECTURAL CITY, COUNTY, STATE AND FEDERAL LAWS, AS WELL AS ANY OTHER GOVERNING REQUIREMENTS, INCLUDING DRAWINGS UNLESS OTHERWISE NOTED. LANDLORD REQUIREMENTS, WHETHER OR NOT SPECIFIED ON THE DRAWINGS. PATCHING NOTES ALL LOCK SETS SHALL BE CODED AND/OR KEYED IN ACCORDANCE WITH THE OWNER'S REQUIREMENTS. CODES WHERE THE CONTRACT NOTES OR DRAWINGS CALL FOR ANY WORK OR A MORE STRINGENT NATURE THAN THAT AND/OR KEYS ARE TO BE DELIVERED TO OWNER PROPERLY TESTED AND/OR TAGGED. THE NUMBER OF MASTER REQUIRED BY THE BUILDING CODE OR ANY OTHER AGENCY HAVING JURISDICTION OVER THE WORK, THE WORK OF AND PASS KEYS SHALL BE COORDINATED WITH THE OWNER. THE GENERAL CONTRACTOR SHALL DO ALL CUTTING, FITTING, AND PATCHING WORK THAT MAY BE REQUIRED TO THE MORE STRINGENT NATURE CALLED FOR BY THE CONTRACT NOTES OR DRAWINGS SHALL BE FURNISHED IN ALL MAKE ALL PARTS COME TOGETHER PROPERLY AND FIT TO RECEIVE OR BE RECEIVED BY WORK OF OTHER DRAWINGS DETAILED DOOR AND HARDWARE SCHEDULES SHALL BE SUBMITTED TO THE ARCHITECT FOR REVIEW, AND CONTRACTORS SHOWN UPON OR REASONABLY IMPLIED BY THE DRAWINGS AND NOTES. FABRICATION OF MATERIAL SHALL NOT BE COMMENCED UNTIL SUCH REVIEW HAS BEEN RETURNED. CONSTRUCTION PRIOR TO BEGINNING ANY WORK, THE SUB-CONTRACTOR(S) SHALL FURNISH THE GENERAL CONTRACTOR OR THE GENERAL CONTRACTOR SHALL PROVIDE ALL FLOOR CUT-OUTS AND PATCHING REQUIRED FOR THE PROJECT MANAGER WITH A CONSTRUCTION SCHEDULE SHOWING THE CHRONOLOGICAL PHASES OF HIS WORK AND MAXIMUM EFFORT TO OPERATE DOORS SHALL NOT EXCEED 8 1/2 POUNDS FOR EXTERIOR DOORS AND 5 POUNDS DOCUMENT ALL RELATED WORK FOR THE COMPLETION OF THE PROJECT. THIS SCHEDULE SHALL INDICATE ALL ORDERING FOR INTERIOR DOORS, SUCH PULL/PUSH EFFORT BEING APPLIED AT RIGHT ANGLES TO HINGED DOORS AND AT THE LEAD TIMES, LENGTH OF TIME FOR EACH PHASE AND THE PROJECTED START AND COMPLETE DATES. CENTER PLANE OF THE SLIDING OR FOLDING DOORS. COMPENSATING DEVICES OR AUTOMATIC DOOR OPERATORS MAY BE UTILIZED TO MEET THE ABOVE WHEN FIRE DOORS ARE REQUIRED, THE MAXIMUM EFFORT TO THE SUBS SHALL PERFORM ALL THE WORK AS ILLUSTRATED WITHIN THE PERMITTED DRAWINGS. THE CONTRACTOR SHALL OPERATE THE DOOR MAY BE INCREASED TO THE MINIMUM ALLOWABLE BY THE APPROPRIATE ADMINISTRATIVE, NOT CHANGES / CLAIMS / REVISIONS NOT ISSUED FOR NOTIFY THE ARCHITECT IN THE EVENT THAT EXISTING SITE CONDITIONS PREVENT THE WORK FROM BEING COMPLETED TO EXCEED 15 POUNDS. AS ILLUSTRATED HEREIN SO THAT ANY MODIFICATIONS TO THE CONSTRUCTION DOCUMENTS (IF NECESSARY) CAN BE CONSTRUCTION MADE. ANY DEVIATIONS FROM THE PERMITTED DRAWINGS WILL NOT BE ACCEPTABLE, AND THE CONTRACTOR SHALL ALL REQUIRED EXIT DOORWAYS SHALL HAVE A MINIMUM 32" CLEAR OPENING WITH THE DOOR AT 90 DEGREES TO 1. THE CLIENT, WITHOUT INVALIDATING THE CONTRACT, MAY ORDER EXTRA WORK OR MAKE CHANGES BY ALTERING, RECONFIGURE THE WORK AT HIS OWN EXPENSE, AS REQUIRED TO BE IN CONFORMANCE WITH THE PERMITTED THE CLOSED POSITION. DOCUMENTS. THE ARCHITECT WILL NOT ACCEPT, CERTIFY, OR DOCUMENT ANY WORK THAT DOES NOT CONFORM TO ADDING TO OR DEDUCTING FROM THE WORK, WITH THE CONTRACT SUM BEING ADJUSTED ACCORDINGLY. ALL SUCH WORK SHALL BE EXECUTED UNDER THE CONDITIONS OF THE ORIGINAL CONTRACT EXCEPT THAT ANY CLAIM THE PERMITTED DOCUMENTS FOR THE PURPOSES OF OBTAINING ANY ADDITIONAL MUNICIPAL APPROVAL REQUIRED ONE OF A PAIR OF DOORS SHALL MEET THE MINIMUM WIDTH REQUIREMENTS FOR EXTENSIONS OF TIME CAUSED THEREBY SHALL BE ADJUSTED AT THE TIME OF ORDERING SUCH CHANGE. ALL DUE TO UNAUTHORIZED REVISIONS. Revisions CHANGES FOR EXTRA WORK, DELETION OF WORK OR MODIFICATIONS OF WORK ILLUSTRATED OR DESCRIBED ON MAXIMUM HEIGHT OF THRESHOLD TO BE 1/2" MAXIMUM VERTICAL CHANGE AT EDGE IS 1/4" WITH A MAXIMUM CONTRACT DOCUMENTS OR IN CLIENT'S CONTRACT SHALL BE PERMITTED ONLY AFTER A WRITTEN DESCRIPTION OF THE GENERAL CONTRACTOR SHALL MAINTAIN A CURRENT AND COMPLETE SET OF CONSTRUCTION DRAWINGS ON Description BEVEL OF 45 DEGREES. EXTRA WORK, DELETION OF WORK OR MODIFICATION OF WORK HAS BEEN SUBMITTED IN WRITING TO THE SITE THROUGHOUT THE DURATION OF CONSTRUCTION FOR USE BY ALL TRADES. ARCHITECT AND WRITTEN APPROVAL HAS BEEN GRANTED. REFER TO ARCHITECTURAL DRAWINGS FOR REQUIREMENTS OF DOORS, WINDOWS, AND HARDWARE, IE. DOOR 19. ALL DEBRIS SHALL BE REMOVED FROM THE PREMISES, AND WORK AREAS SHALL BE LEFT IN A CLEAN CONDITION ON A SCHEDULE, HARDWARE SCHEDULE AND DOOR AND WINDOW DETAILS. REFER TO MANUFACTURER'S TRANSPORTATION DAILY BASIS. SPECIFICATIONS FOR ADDITIONAL INFORMATION. THE GENERAL CONTRACTOR SHALL EXERCISE STRICT DUST CONTAINMENT CONTROL OVER THE JOB SITE TO PREVENT THE GENERAL CONTRACTOR AGREES TO PAY ALL TRANSPORTATION CHARGES ON ALL HIS MATERIAL OR EQUIPMENT TO THE POINT OF USE, AND SHALL BE RESPONSIBLE FOR ALL UNLOADING, CHECKING AND STORING OF ALL DUST FROM ESCAPING. MATERIAL OR EQUIPMENT IN CONNECTION WITH THIS CONTRACT. THE GENERAL CONTRACTOR SHALL PROPERLY PROTECT THE GENERAL BUILDING AREAS AND ANY ADJOINING TYPICAL DOORS CONVENTIONS ARE AS FOLLOWS: PROPERTY OR WORK FROM DAMAGE DURING CONSTRUCTION, AND SHALL PATCH OR REPLACE ANY DAMAGED CLAIMS FOR EXTRA WORK WORK OR MATERIALS WITHOUT DELAY. DIMENSIONS TO EDGE OF DOOR LOCATING DOOR OPENINGS ARE TO INSIDE FACE OF JAMB, UNLESS OTHERWISE IF THE GENERAL CONTRACTOR CLAIMS THAT ANY REVISION TO DRAWINGS INVOLVE EXTRA COST UNDER THIS NOTED. CONTRACT, HE SHALL GIVE THE ARCHITECT WRITTEN NOTICE THEREOF WITHIN 24 HOURS AFTER RECEIPT OF ANY DAMAGE BY G.C. OR SUBCONTRACTOR TO EXISTING ASPHALT PAVEMENT AND/OR EXISTING LANDSCAPING SUCH INSTRUCTIONS, IN ANY EVENT BEFORE PROCEEDING TO EXECUTE THE WORK AND THE PROCEDURE SHALL OUTSIDE OF CONSTRUCTION LIMIT LINE SHALL BE REPAIRED AT NO COST TO OWNER. DOOR OPENINGS ARE TO BE LOCATED SO THAT INSIDE FACE OF BUTT SIDE JAMB IS 5" MINIMUM FROM FACE OF AS NOTED THEN BE AS PROVIDED FOR IN THE "CHANGES IN THE WORK". NO SUCH CLAIMS SHALL BE VALID UNLESS SO MADE. PERPENDICULAR WALL AT CORNER, ALLOWING FOR A 90 DEGREE SWING TYPICAL, UNLESS OTHERWISE NOTED, TO UNLESS OTHERWISE AGREED, NO PAYMENT ON SUCH BILLS WILL BE MADE UNTIL FINAL SETTLEMENT. 23. DURING THE ENTIRE PERIOD OF DEMOLITION AND CONSTRUCTION, ALL REQUIRED EXITS AND EGRESS PATHWAYS ALLOW DOOR CASING TO BE INSTALLED WITHOUT ABUTTING PERPENDICULAR WALL. DRAWN BY SHALL BE CONTINUOUSLY MAINTAINED FREE FROM ALL OBSTRUCTIONS AND IMPEDIMENTS IN THE CASE OF A FIRE OR TD OTHER EMERGENCY. ALL CLAIMS FOR ADDITIONAL WORK WILL BE SUBMITTED IN WRITING FOR REVIEW BY THE THE CLIENT'S SEE DOOR SCHEDULE, DOOR TYPES AND DETAILS FOR SPECIFIC DOOR REQUIREMENTS. CONSTRUCTION PROJECT MANAGER AND ARCHITECT AND SHOULD INCLUDE A COMPLETE DESCRIPTION OF THE WORK BEING PERFORMED, MATERIALS BEING USED, THE CONSTRUCTION PLAN ROOM NUMBER OF THE AREA BEING CHECKED BY 24. NO MATERIALS SHALL BE STORED ON PUBLIC PROPERTY UNLESS AN ENCROACHMENT PERMIT IS FIRST OBTAINED UNDERCUT BUILDING STANDARD INTERIOR DOORS AS REQUIRED TO CLEAR FINISHED FLOOR BY 1/4". ALL RATED WORKED IN, AND THE AUTHORIZATION UNDER WHICH THE WORK IS BEING PERFORMED. FROM THE PUBLIC WORKS DEPT. TD DOORS SHALL BE ORDERED SO AS TO CLEAR THE FINISHED FLOOR BY 1/4", IF REQUIRED 25. EACH TRADE SHALL PROVIDE CAULKING WHERE REQUIRED. I PLOT DATE PERMIT SUBMISSION 5. ANY GLAZING ON OR WITHIN 24" OF A DOOR (IN THE SAME PLACE) SHALL BE TEMPERED. OCT 24, 2023 26. Provide Structural Supports as required at all wall mounted equipment, cabinets, plumbing and light SHEET TITLE GENERAL NOTES 27. MANUFACTURER'S NAME, TRADEMARK, LOGOS, ETC., SHALL NOT BE VISIBLE TO THE PUBLIC. 28. ALL FLOOR SLAB CUTTING, TRENCHING AND REMOVAL SHALL BE REPLACED WITH THE SAME MATERIAL IN THE SAME THICKNESS OF THE ADJACENT FLOOR MATERIAL. ADDITIONAL CONCRETE PATCHING SHALL BE DOWELED INTO THE ADJACENT CONCRETE SLAB TO MINIMIZE DIFFERENTIAL SETTLEMENT OF THE FLOOR SYSTEM. -29. ALL ROOF PENETRATIONS ARE TO BE PERFORMED BY PROJECT/CONSTRUCTION MANAGER'S ROOFING CONTRACTOR. SHEET NUMBER CONTACT PROJECT/CONSTRUCTION MANAGER TO COORDINATE.

THE DESIGN OF THE UNITED SPROTECTION OF THE DESIGN FROM THESE PLANS WITHOUT THE EXPRESSED APPROVAL OF THE DESIGNER ON THESE PLANS WITHOUT THE EXPRESSED APPROVAL OF THE DESIGN GROUP, INC., AND SHALL BE RETURNED IN THE EXPRESSED APPROVAL OF THE DESIGN GROUP, INC., AND SHALL BE RETURNED IN THE EXPRESSED APPROVAL OF THE DESIGN GROUP, INC., AND SHALL BE RETURNED IN THE EXPRESSED APPROVAL OF THE DESIGN GROUP, INC., AND SHALL BE RETURNED IN THE EXPRESSED APPROVAL OF THE DESIGN GROUP, INC., AND SHALL BE RETURNED IN THE EXPRESSED APPROVAL OF THE DESIGN GROUP, INC., AND SHALL BE RETURNED IN THE EXPRESSED APPROVAL OF THE DESIGN GROUP, INC., AND SHALL BE RETURNED IN THE EXPRESSED APPROVAL OF THE DESIGN GROUP, INC., AND SHALL BE RETURNED IN THE EXPRESSED APPROVAL OF THE DESIGN GROUP, INC., AND SHALL BE RETURNED IN THE EXPRESSED APPROVAL OF THE DESIGN GROUP, INC., AND SHALL BE RETURNED IN THE EXPRESSED APPROVAL OF THE DESIGN GROUP, INC., AND SHALL BE RETURNED IN THE EXPRESSED APPROVAL OF THE DESIGN GROUP, INC., AND SHALL BE RETURNED IN THE EXPRESSED APPROVAL OF THE DESIGN GROUP, INC., AND SHALL BE RETURNED IN THE EXPRESSED APPROVAL OF THE DESIGN GROUP, INC., AND SHALL BE RETURNED IN THE EXPRESSED APPROVAL OF THE DESIGN GROUP, INC., AND SHALL BE RETURNED IN THE EXPRESSED APPROVAL OF THE DESIGN GROUP, INC., AND SHALL BE RETURNED IN THE EXPRESSED APPROVAL OF THE DESIGN GROUP, INC., AND SHALL BE RETURNED TO ANY CHANGES TO ANY

10

10

© Copyright Del Vescovo Design Group, Inc. All Rights Reserved 2023

10 RESIDENTIAL NOTES **CEILING NOTES** FAST-TRACK & LEED GENERAL NOTES LIGHTING AND ELECTRICAL NOTES PLUMBING NOTES (NOT APPLICABLE) THE CONTRACTOR SHALL INSTALL ALL LIGHTING FIXTURES AND ELECTRICAL WORK AS SHOWN OR THE GENERAL CONTRACTOR'S PLUMBING SUB-CONTRACTOR SHALL SUPPLY AND INSTALL ALL FASCIAS OR ANY BREAK IN THE CEILING HEIGHTS CREATED BY THE INSTALLATION AND/OR PLUMBING ROUGH-INS, FIXTURES AND ACCESSORIES SHOWN ON ALL CONSTRUCTION PLANS AND IMPLIED ON ALL DRAWINGS AND NOTES. LIGHTING FIXTURES WILL BE PROVIDED BY THE CLIENT'S ALTERATION OF HEATING, VENTILATING, AIR CONDITIONING OF MECHANICAL DUCTS, PIPING OR APPROVED LIGHTING VENDOR UNLESS NOTED OTHERWISE THE CONTRACTOR SHALL COORDINATE DETAIL DRAWINGS UNLESS NOTED OTHERWISE. OTHER EQUIPMENT SHALL BE FORMED OF GYPSUM WALLBOARD ON WOOD STUDS. HUNG CEILING HIS WORK WITH MANUFACTURER'S SPECIFICATIONS. HEIGHTS SHALL BE AS SHOWN ON ARCHITECTURAL DRAWINGS AND DETAILS. THE PLUMBING CONTRACTOR SHALL SUBMIT CATALOGUE AND CUT SHEETS OF ALL NEW FIXTURES, THE WORK SHALL BE INSTALLED IN STRICT ACCORDANCE WITH THE REQUIREMENTS OF CURRENT NEC FITTINGS AND ACCESSORIES TO THE CLIENT AND ARCHITECT FOR REVIEW AND APPROVAL ANY DEVIATION FROM HEIGHTS SHOWN WILL BE SUBMITTED TO THE ARCHITECT FOR REVIEW CODES, REFER TO SHEET TO.O FOR CURRENT NEC CODE REFERENCE, PUBLIC UTILITIES COMPANY, GENERAL CONTRACTOR CONDITION NOTES TELEPHONE COMPANY AND ALL OTHER AUTHORITIES HAVING JURISDICTION. THE PLUMBING CONTRACTOR SHALL COORDINATE HIS WORK WITH MANUFACTURER'S THE GENERAL CONTRACTOR'S CEILING CONTRACTOR SHALL CLOSELY COORDINATE HIS WORK SPECIFICATIONS. WITH THAT OF THE FIXTURE, PLUMBING HVAC ELECTRICAL CONTRACTORS AND THE TELEPHONE ALL NEW MATERIALS REQUIRED SHALL CONFORM WITH THE STANDARDS OF UNDERWRITERS COMPANY WHENEVER THEIR RESPECTIVE WORK IS CONTIGUOUS. ALL CONTRACTORS ARE REQUIRED TO VISIT JOB SITE AND BECOME FAMILIAR WITH EXISTING LABORATORIES, INC. IN EVERY CASE WHERE SUCH A STANDARD HAS BEEN ESTABLISHED FOR THE THE PLUMBING CONTRACTOR SHALL COORDINATE HIS WORK WITH ALL OTHER TRADES. CONDITIONS PRIOR TO SUBMITTING THEIR BID. EACH INDIVIDUAL CONTRACTOR IS PARTICULAR TYPE OF MATERIAL IN QUESTION, UNLESS OTHERWISE NOTED. THE GENERAL CONTRACTOR SHALL PROVIDE AND INSTALL ALL CEILING ACCESS PANELS IN RESPONSIBLE FOR CHECKING ALL CONTRACT DOCUMENTS FOR FIELD CONDITIONS AND FURNISH ALL VALVES AS INDICATED ON THE DRAWINGS OR AS MAY BE REQUIRED FOR THE PROPER GYPSUM BOARD CEILINGS AS REQUIRED TO FURNISH ACCESS TO ALL AIR HANDLING UNITS, PHONE FORT MYERS, FL 33901 ACCURACY PRIOR TO SUBMITTING BIDS AND OR PROCEEDING WITH ANY WORK. SHOULD ANY PROPOSALS SHALL BE BASED UPON INSTALLING NEW LIGHTING FIXTURES OF TYPES AND CONTROL OF THE VARIOUS APPARATUS AND PIPELINES INSTALLED UNDER THIS SECTION SO THAT AND ELECTRICAL CONTROLS AS REQUIRED BY LOCAL BUILDING CODES. COORDINATE LOCATIONS CONTRACTOR FIND DISCREPANCIES OR OMISSIONS IN THE DOCUMENTS, OR BE IN DOUBT AS TO MANUFACTURERS AS INDICATED ON THE DRAWINGS. ANY FIXTURES LINE OR PIECE OF APPARATUS MAY BE CUT OFF FOR REPAIR WITHOUT INTERFERENCE WITH THE ARCHITECT PRIOR TO FINAL INSTALLATION. THEIR MEANING, NOTIFY THE ARCHITECT AT ONCE, IN WRITING PRIOR TO SUBMITTING A BID. LACK OR INTERRUPTION OF THE SERVICE TO THE REST OF THE HOUSE. OF SUCH NOTIFICATION SHALL BE CONSTRUED TO INDICATE THAT NO DISCREPANCIES OR THE GENERAL AND ELECTRICAL CONTRACTORS SHALL CHECK ALL CEILING HEIGHTS AND CEILING PRIOR TO CLOSING UP ANY CEILING, ALL PLENUM SYSTEMS (HVAC, PLUMBING AND ELECTRIC) CONFLICTS EXIST. ADDITIONAL COMPENSATION WILL NOT BE GRANTED AFTER THE AWARD OF PLENUM CONDITIONS FOR CLEARANCE OF DUCTWORK, LIGHTING AND OTHER OBSTRUCTIONS TO SHALL BE INSPECTED AND WHERE REQUIRED, TESTED BY CONTRACTOR'S ENGINEERS AND BY CONTRACT FOR ANY WORK REQUESTED TO COMPLY WITH THESE REQUIREMENTS. ASSURE THE FINISHED CEILING HEIGHT SHOWN ON ARCHITECTURAL DRAWINGS. ANY DISCREPANCY AUTHORITIES HAVING JURISDICTION TO INSURE THEIR PROPER INSTALLATION AND FUNCTION. **HVAC NOTES** WILL BE BROUGHT TO THE ARCHITECT'S ATTENTION PRIOR TO FINAL BIDDING. ALL CONTRACTORS TO PROVIDE ALL NECESSARY INSURANCE AND HOLD HARMLESS THE OWNER, CEILINGS IN CLOSETS SHALL BE OF THE SAME HEIGHTS AND CONSTRUCTION AS THAT OF ADJOINING ARCHITECT AND AGENTS THEREOF FROM ANY DAMAGES RESULTING FROM CONTRACTOR'S APPROVAL ALL RECESSED FIXTURES SHALL BE SET FLUSH INTO CEILINGS, UNLESS OTHERWISE NOTED. SPACE, EXCEPT AS OTHERWISE NOTED. BALANCING OF ENTIRE SYSTEM SHALL BE DONE BY A QUALIFIED HVAC CONTRACTOR. EXECUTION OF WORK. THE ELECTRICAL CONTRACTOR SHALL SUBMIT CUT SHEETS OF ALL FIXTURES AS DIRECTED 7. PROVIDE BLOCKING/BACKING AND CEILING REINFORCEMENT FOR ALL CEILING MOUNTED ITEMS, SUBMIT SHOP DRAWINGS INDICATING ALL NEW WORK AND ALL EXISTING EQUIPMENT TO REMAIN THE INTENT OF THESE DRAWINGS IS TO INDICATE TO CONTRACTORS, SUBCONTRACTORS AND (PLASMA SCREENS, ETC.). INCLUDING DIFFUSERS, THERMOSTATS AND ANY REQUIRED ACCESS PANELS, TO THE OWNER THE DESIGN OF THE FINISHED SPACE. IT IS THE SOLE RESPONSIBILITY OF THE CONTRACTORS THE ELECTRICAL CONTRACTOR SHALL COORDINATE ANY ELECTRICAL OR LIGHTING INSTALLATION ARCHITECT FOR REVIEW PRIOR TO PROCEEDING WITH FABRICATION AND/OR INSTALLATION OR TO DETERMINE IN ACCORDANCE WITH ALL CODES AND OWNER CRITERIA, ALL METHODS FOR INTO THE CABINET WORK WITH THE CABINET CONTRACTOR. THE NEW ITEMS INSTALLED BY THE GENERAL CONTRACTOR, IN ADDITION TO BEING AMPLY RELOCATION. CONSTRUCTION CONNECTIONS OF MATERIALS AND ALL RELATED PROCEDURES. THE PROTECTED THROUGHOUT THE PERIOD OF CONSTRUCTION, SHALL BE THOROUGHLY CLEANED TO Date CONTRACTORS ARE RESPONSIBLE FOR ALL MATTERS OF LIFE SAFETY RESULTING FROM ALL THE ELECTRICAL CONTRACTOR SHALL PROVIDE ALL TEMPORARY LIGHTING AND ELECTRICAL THE SATISFACTION OF THE ARCHITECT PRIOR TO TURNOVER THE HVAC CONTRACTOR SHALL BE RESPONSIBLE FOR FIELD SUPERVISION OF ALL THEIR WORK CONSTRUCTION AND INSTALLATION OF MATERIALS SERVICE FOR ALL TRADES AS REQUIRED. DURING INSTALLATION AND SHALL INSPECT ALL SYSTEMS FOR PROPER OPERATIONS AT Approval Signature COMPLETION OF THE JOB. DO NOT SCALE DRAWINGS, DIMENSIONS SHALL GOVERN. UNLESS OTHERWISE NOTED, ALL WHERE MORE THAN ONE SWITCH OCCURS IN THE SAME LOCATION, THEY SHALL BE INSTALLED IN DIMENSIONS FOR PARTITIONS ARE FROM STRUCTURAL FACE TO STRUCTURAL FACE. THE GANG TYPE BOX UNDER ONE COVER PLATE. FLOORING NOTES 4. INSTALLATION SHALL BE COORDINATED WITH ALL TRADES AS REQUIRED FOR PROPER ASSEMBLY. Printed Name CONTRACTORS SHALL VERIFY ALL CONDITIONS AND DIMENSIONS IN THE FIELD BEFORE PROCEEDING WITH SUBSEQUENT WORK. THE OWNER AND ARCHITECT SHALL BE NOTIFIED OF ANY DISCREPANCIES, ALL ELECTRICAL, TELEPHONE RECEPTACLES AND LIGHT FIXTURES SHALL BE LOCATED AS CONSULTANTS ALL DUCT WORK SHALL BE INSULATED AS REQUIRED FOR THERMAL AND ACOUSTIC THE GENERAL CONTRACTOR SHALL FLASH PATCH ALL CRACKS, HOLES OR OTHER IMPERFECTIONS WITH ALL DUE EXPEDIENCY, FOR CLARIFICATION PRIOR TO PROCEEDING WITH WORK. DIMENSIONED ON DRAWINGS. CONSIDERATIONS. (PROJECTIONS SHALL BE REMOVED AND PATCHED TO PROVIDE A CONTINUOUS SMOOTH FLOOR SURFACE). LEVEL NOT TO EXCEED 1/4" IN 10'-0" NON-CUMULATIVE. ALL SYMBOLS AND ABBREVIATIONS USED ON THE DRAWINGS ARE CONSIDERED TO BE ALL NEW OUTLETS ON COLUMNS WILL BE CENTERED ON FACE SHOWN, UNLESS OTHERWISE NOTED 10. MECHANICAL VENTILATION IN BATH ROOMS SHALL PROVIDE ONE (1) COMPLETE AIR CHANGE CONSTRUCTION STANDARDS. IF THE CONTRACTOR HAS QUESTIONS REGARDING SYMBOLS & EVERY FIFTEEN (15) MINUTES AND SHALL BE VENTED DIRECTLY TO OUTSIDE AIR. 2. THE GENERAL CONTRACTOR SHALL NOTIFY THE CLIENT'S ARCHITECT AFTER FLOOR PATCHING IS ABBREVIATIONS, OR THEIR EXACT MEANING, THE ARCHITECT SHALL BE CONTACTED FOR NO "BACK-TO-BACK" OUTLETS ARE PERMITTED WITHIN A WALL. OUTLETS MUST BE STAGGERED IN DONE AND RECEIVE THEIR REVIEW PRIOR TO INSTALLATION OF FINISHED FLOORING. CLARIFICATION. LOCATION. THE GENERAL CONTRACTOR SHALL, BEFORE COMMENCING WORK, REVIEW ALL PLANS, ALL NEW FLOORING IS TO BE INSTALLED BY GENERAL CONTRACTOR IN THE CONSTRUCTION 14. POWER AND TELEPHONE OUTLETS SHOWN ON PLANS ARE NOT INCLUSIVE OF ALL OUTLETS DOCUMENTS. SPECIFICATIONS TO MEET LOCAL CODES. ANY VARIATIONS OR DISCREPANCIES SHALL BE REQUIRED. CONTRACTOR SHALL VERIFY WITH THE CLIENT ALL REQUIRED OUTLETS, ETC., PRIOR TO COMPLETING WALL CONSTRUCTION. REPORTED, WITH ALL DUE EXPEDIENCY, TO THE ARCHITECT. THE GENERAL CONTRACTOR SHAL ALL WORKMANSHIP SHALL BE OF THE BEST QUALITY AND WHEN THE WORK IS COMPLETE, IT SHALL BE NOT PROCEED WITH ANY ADDITIONAL WORK OR CHANGES FOR WHICH HE EXPECTS ADDITIONAL FREE FROM BUCKLES, BUBBLES, OPEN JOINTS OR OTHER IMPERFECTIONS. SEAMS SHALL BE KEPT IN COMPENSATION BEYOND THE ORIGINAL CONTRACT AMOUNT WITHOUT WRITTEN AUTHORIZATION ALL OUTLETS TO HAVE WHITE COVER PLATES, UNO. ALL OUTLETS AND SWITCHES TO BE WHITE, AS ACCURATE ALIGNMENT ALONG BOTH COORDINATES. TILE HAVING CHIPPED OR ROUNDED FROM THE OWNER. FAILURE TO OBTAIN SUCH AUTHORIZATION SHALL INVALIDATE ANY CLAIM FOR WELL, UNLESS NOTED OTHERWISE. DRAWINGS CORNERS WILL BE REJECTED AND IF LAID, SHALL BE REMOVED AND REPLACED WITH ACCEPTABLE EXTRA COMPENSATION. ANY TIME SPENT BY THE ARCHITECT IN ADDRESSING ANY REQUEST BY THE CONTRACTOR FOR INFORMATION THAT IS ALREADY CLEARLY INDICATED ON THE DRAWINGS SHALL CONVENIENCE RECEPTACLES SHALL BE BUILDING STANDARD DUPLEX TYPE RATED 15 AMP., 25 V. GROUNDED TYPE, UNLESS OTHERWISE NOTED. RESULT IN THE ARCHITECT CHARGING THE CONTRACTOR FOR SUCH TIME SPENT IN PROVIDING 5. TILE SHALL BE LAIN IN SPECIFIED PATTERN (SEE FINISH FLOOR PLAN). THE TILE SHALL BE SECURELY SUCH INFORMATION. 17. THE ELECTRICAL CONTRACTOR SHALL PROVIDE ALL POWER WIRING. CEMENTED AND SHALL BE LAID WITH TIGHT JOINTS (REFER TO SPECIFICATION FOR ADDITIONAL INFORMATION). THE ADHESIVE USED FOR CEMENTING TILE SHALL BE APPLIED FAR ENOUGH IN NO SUBSTITUTIONS WILL BE ALLOWED WITHOUT PRIOR WRITTEN APPROVAL BY THE ARCHITECT. ALL ITEMS INDICATED FOR REMOVAL SHALL BE THE PROPERTY OF THE OWNER. THE ELECTRICAL CONTRACTOR SHALL COORDINATE HIS WORK WITH THE AIR CONDITIONING ADVANCE OF THE SETTING TO PERMIT THE ADHESIVE TO REACH ITS INITIAL SET BUT NOT ITS FINAL SET. AND CONTRACTOR PRIOR TO EXECUTING HIS WORK. AS IT RELATES TO THIS SET OF DOCUMENTS A SPACES BEING SURFACED SHALL BE CLOSED TO TRAFFIC AND OTHER WORK DURING THE LAYING ALL WORK NOTED "BY OTHERS" OR "N.I.C." IS TO BE ACCOMPLISHED BY A CONTRACTOR OTHER DEDICATED CIRCUIT (DC) SHALL BE A SINGLE CIRCUIT WITH MULTIPLE OUTLETS DEDICATED TO A OF FLOORING. TILE FLOORS SHALL BE COVERED AFTER INSTALLATION FOR PROTECTION. THAN THE GENERAL CONTRACTOR AND IS NOT TO BE APART OF THE CONSTRUCTION AGREEMENT. SPECIFIC EQUIPMENT USAGE. THE GENERAL CONTRACTOR IS TO COORDINATE WITH THE "OTHER" CONTRACTORS AS REQUIRED. 7. UPON COMPLETION, ALL WORK SHALL BE CLEANED BY THE CONTRACTOR REMOVING ALL SPOTS AS IT RELATES TO THIS SET OF DOCUMENTS, A SEPARATE CIRCUIT (SC) SHALL BE A SINGLE 20 AMP THE CONTRACTOR IS RESPONSIBLE TO COMPLETE THE PROJECT IN THE GIVEN TIME FRAME AS OF ADHESIVE AND SURFACE STAINS AND ALL SCRAPS. CARTONS AND CONTAINERS SHALL BE CIRCUIT WITH A SINGLE OUTLET SEPARATE FROM ALL OTHER CIRCUITS AND USED TO ISOLATE A REMOVED FROM THE BUILDING. AGREED BY OWNER. SINGLE PIECE OF EQUIPMENT. COLOR ORANGE Revisions Description THE GENERAL CONTRACTOR SHALL PROVIDE AND MAINTAIN ADEQUATE PROTECTION FOR ALL 10. THE GENERAL CONTRACTOR SHALL BE RESPONSIBLE FOR THE REMOVAL OF DEBRIS, OFF 20. THE POWER AND SIGNAL PLAN GOVERNS DEVICE LOCATIONS AND SWITCHED OUTLET WIRING RESILIENT FLOORING WORK FOR THE DURATION OF THE CONTRACT, AND REMOVE ALL PROTECTION SITE, RESULTING FROM DEMOLITION AND OR NEW WORK DEBRIS SHALL NOT BE ALLOWED TO LAYOUT. THE LIGHTING DRAWINGS GOVERN THE WIRING LAYOUT AND INSTALLATION OF LIGHT PRIOR TO PUNCH LIST. ACCUMULATE. FIXTURES AND FANS. THE GENERAL CONTRACTOR TO COORDINATE ALL FLOORING CONTRACTORS INVOLVED TO 11. G.C. TO COORDINATE WITH THE ELECTRICAL AND MILLWORK CONTRACTORS FOR REQUIRED DEVICE LOCATIONS, ELECTRICAL, TELEPHONE/DATA DEVICE LOCATIONS, ELECTRICAL ASSURE FLUSH INSTALLATION OF ALL VARYING FLOOR MATERIALS USED. ALL TRANSITION METHODS ELECTRICAL AND BLOCKING AT MILLWORK. VERIFY WITH ARCHITECT PRIOR TO COMMENCEMENT TELEPHONE/DATA OUTLETS, LIGHT SWITCHES ETC. SHALL BE "CHALKED AND LOCATED" FOR REVIEW TO BE APPROVED BY THE CLIENT'S CONSTRUCTION PROJECT MANAGER. OF WORK. BY THE ARCHITECT IN THE FIELD BEFORE PROCEEDING WITH CONSTRUCTION. 12. UNLESS OTHERWISE EXPRESSLY STATED, THE TERM "ALTERNATE" SHALL MEAN A SEPARATE PRICING BREAK DOWN, PREPARED BY THE CONTRACTOR, FOR AN ITEM(S) THAT IS NOT INCLUDED IN THE BASE PRICE OR IS AN UPGRADE OF A BUILDING STANDARD. THIS ALTERNATIVE ITEM WILL NOT BE INCLUDED UNLESS PAID FOR BY THE OWNER/TENANT, PER THEIR WRITTEN APPROVAL. AS NOTED 13. GENERAL CONTRACTOR IS RESPONSIBLE FOR PROVIDING CONSTRUCTION DOCUMENTS TO ALL DRAWN BY SUBCONTRACTORS. TD 14. GENERAL CONTRACTOR SHALL ESTABLISH SAFE WORKING PROCEDURES FOR THE PROTECTION OF CHECKED BY THE WORKMEN IN ALL PHASES OF WORK, COMPLYING WITH ALL APPLICABLE PROVISIONS OF CITY, TD STATE, AND FEDERAL SAFETY LAWS. PERMIT SUBMISSION I PLOT DATE FLORIDA STATUTE SHEET TITLE GENERAL NOTES PURSUANT TO SECTION 558,0035, FLORIDA STATUTES, THE PARTIES UNDERSTAND AND AGREE THAT ARCHITECT'S EMPLOYEES OR AGENTS MAY NOT BE SUED OR HELD INDIVIDUALLY LIABLE FOR NEGLIGENT

THE DESIGN(S) DEPICTED AND SPECIFIED ON THESE DRAWINGS ARE PROTECTED UNDER THE COPYRIGHT LAWS OF THE UNITED STATES AND ARE THE PROPERTY OF DEL VESCOVO DESIGN GROUP, INC., HARMLESS TO ANY CHANGES TO THESE PLANS WITHOUT THE EXPRESSED APPROVAL OF THE DESIGNER SHALL AUTOMATICALLY RENDER DEL VESCOVO DESIGN GROUP, INC., HARMLESS TO ANY CHANGES TO THESE PLANS WITHOUT THE EXPRESSED APPROVAL OF THE DESIGNER OR ANY CONSTRUCTION EXECUTED FROM THESE PLANS WITHOUT THE EXPRESSED APPROVAL OF THE DESIGNER OR ANY CONSTRUCTION EXECUTED FROM THESE PLANS WITHOUT THE EXERT OF THE DESIGNER OR ANY CONSTRUCTION EXECUTED FROM THESE PLANS WITHOUT THE EXPRESSED APPROVAL OF THE DESIGNER OR ANY CONSTRUCTION EXECUTED FROM THESE PLANS WITHOUT THE EXERT OF THE DESIGNER OR ANY CONSTRUCTION EXECUTED FROM THESE PLANS WITHOUT THE EXERT OF THE DESIGNER OR ANY CONSTRUCTION EXECUTED FROM THESE PLANS WITHOUT THE EXERT OF THE DESIGNER OR ANY CONSTRUCTION EXECUTED FROM THESE PLANS WITHOUT THE EXERT OF THE DESIGNER OR ANY CONSTRUCTION EXECUTED FROM THESE PLANS WITHOUT THE EXERT OF THE DESIGNER OR ANY CONSTRUCTION EXECUTED FROM THESE PLANS WITHOUT THE EXERT OF THE DESIGNER OR ANY CONSTRUCTION EXECUTED FROM THESE PLANS WITHOUT THE EXERT OF THE DESIGNER OR ANY CONSTRUCTION EXECUTED FROM THE EXERT OF THE DESIGNER OR ANY CONSTRUCTION EXECUTED FROM THE EXERT OF THE DESIGN AND ARE SUBJECT TO COPYRIGHT PROTECTION AS AN "ARCHITECTURAL WORKS COPYRIGHT AND COMPOSITION OF SPECIFICATION OF SPECIFICATION OF COPYRIGHT AND COMPOSITION OF SPECIFICATION OF COPYRIGHT AND COMPOSITION OF SPECIFICATION OF SPECI

DEL VESCOVO

ARCHITECTURE & INTERIOR DESIGN

451 North Orange Avenue, Sarasota, Fl. 34236 tel: 941.321.9507 email: Timothy@DelDesign.com url: www.DelDesign.com FLORIDA LICENSE: AA-26002369

NEW CONSTRUCTION

BROADWAY DUPLEX 3825 BROADWAY CIRCLE

PROJECT NUMBER: 22-73

SIGN AND DATE BELOW FOR APPROVAL TO MOVE FROM [CONSTRUCTION DOCUMENT] PHASE TO [CONSTRUCTION ADMINISTRATION] PHASE



CONSTRUCTION DOCUMENT

NOT ISSUED FOR CONSTRUCTION

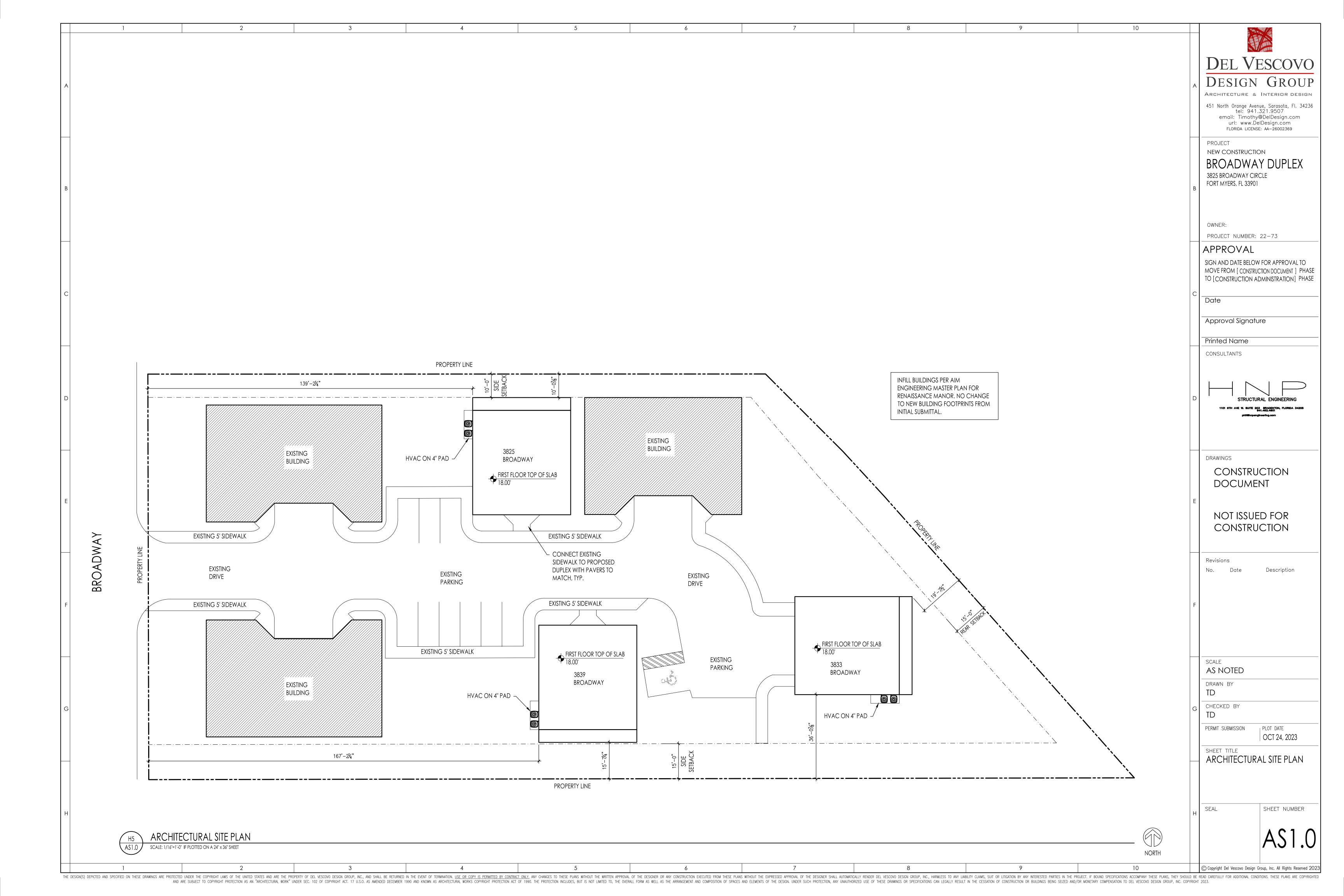
OCT 24, 2023

SEAL

PERFORMANCE OF THIS AGREEMENT.

© Copyright Del Vescovo Design Group, Inc. All Rights Reserved 2023

SHEET NUMBER



GENERAL NOTES:

DESIGN:

1. THE STRUCTURE DESCRIBED ON THE STRUCTURAL DRAWINGS HAS BEEN DESIGNED TO COMPLY WITH THE REQUIREMENTS OF FLORIDA BUILDING CODE. REFER TO SHEET TO.0 FOR CURRENT CODE REFERENCE.

2. DESIGN LOADS: LIVE LOADS: SEE PLAN NOTES. DEAD LOADS: SEE PLAN NOTES

WIND LOAD: PER ASCE STANDARD 7-16:

V = 160 MPH (3 SECOND GUST)

MEAN ROOF HT = 12'

EXPOSURE = C: IMPORTANCE = 1.00 (BUILDING CATE)

EXPOSURE = C; IMPORTANCE = 1.00 (BUILDING CATEGORY 2)
ENCLOSED STRUCTURE: INTERNAL PRESSURE COEFFICIENT = +/- 0.18
COMPONENTS AND CLADDING DESIGN PRESSURE / SUCTION (PSF): SEE CHART.

GENERAL:

1. ALL DIMENSIONS, OTHER THAN PURELY STRUCTURAL DIMENSIONS, SHOWN ON THE STRUCTURAL DRAWINGS MUST BE CHECKED AGAINST THE ARCHITECTURAL DRAWINGS. REPORT ANY DISCREPANCIES TO THE ARCHITECT AND ENGINEER OF RECORD, PRIOR TO PROCEEDING WITH THE WORK.

2. DO NOT SCALE THE DRAWINGS.

3. OPENINGS, TRENCHES, PITS, BASES AND MECHANICAL EQUIPMENT, WHERE SHOWN, ARE APPROXIMATE AS TO SIZE AND LOCATION. REFER TO ARCHITECTURAL, MECHANICAL, ELECTRICAL AND PLUMBING DRAWINGS FOR EXACT LOCATIONS AND SIZES, AND FOR ANY OTHER FORMED, ANCHORED, SUPPORTED OR EMBEDDED ITEMS WHICH AFFECT THE STRUCTURE.

4. NO PROVISION HAS BEEN MADE IN THE STRUCTURAL DESIGN FOR TEMPORARY CONDITIONS OCCURRING DURING CONSTRUCTION, UNLESS SPECIFICALLY NOTED ON THE STRUCTURAL DRAWINGS. THE CONTRACTOR SHALL PROVIDE ALL NECESSARY SHORING AND BRACING REQUIRED TO RESIST STRESSES OR INSTABILITY OCCURRING FROM ANY CAUSE DURING CONSTRUCTION. THE CONTRACTOR SHALL ASSUME COMPLETE RESPONSIBILITY FOR SUCH MEASURES.

5. REFER ALSO TO NOTES UNDER PLANS AND TO SCHEDULES ON STRUCTURAL DRAWINGS.6. ALL CODES AND STANDARDS REFERRED TO ARE LATEST EDITIONS INCLUDING LATEST

7. FIELD VERIFY ALL EXISTING CONDITIONS, DIMENSIONS & ELEVATIONS.

REVISIONS AND ADDENDA.

FOUNDATIONS:

1. DO NOT EXCEED A RISE OF 7 IN A RUN OF 10 IN THE LINE OF SLOPE BETWEEN ADJACENT EXCAVATIONS.

MAXIMUM FOOTING STEP DEPTH SHALL BE 2'-0".

2. FOUNDATION ELEVATIONS ARE BASED ON INFORMATION AVAILABLE AT THE TIME OF THE DESIGN. ACTUAL JOBSITE CONDITIONS WHICH VARY FROM ASSUMED CONDITIONS MUST BE REPORTED TO THE ENGINEER BEFORE PROCEEDING WITH THE WORK.

3. KEEP EXCAVATIONS CONTINUALLY DRY BEFORE POURING CONCRETE. EXCAVATE MATERIAL SOFTENED BY WATER AND THICKEN FOOTING TO SUIT.

4. BACKFILLING AND COMPACTION:

A. SLABS ON GRADE AND STRUCTURAL FRAMING PROVIDING LATERAL SUPPORT TO WALLS WHICH RETAIN EARTH SHALL BE IN PLACE PRIOR TO BACKFILLING. PROVIDE LATERAL SUPPORT TO TOP OF WALLS WHERE TOP SLAB/FRAMING CANNOT BE PLACED UNTIL WALL IS BUILT.

B. WHERE BACKFILLING IS REQUIRED ON BOTH SIDES OF A FOUNDATION WALL, THE GRADE DIFFERENCE SHALL NOT EXCEED 1'-0".

C. BACKFILL SLABS-ON-GRADE, FOOTING EXCAVATIONS AND TRENCHES ONLY WITH APPROVED MATERIAL. FOLLOW BACKFILLING RECOMMENDATIONS OF THE GEOTECHNICAL CONSULTANT. IN THE ABSENCE OF SUCH INFORMATION, AND UNLESS NOTED OTHERWISE, BACKFILL IN 8" (MAX) HIGH LIFTS, COMPACTED TO A MINIMUM OF 98% STANDARD PROCTOR DRY DENSITY.

D. PROVIDE A 6 MIL POLYETHYLENE VAPOR BARRIER UNDER ALL SLABS-ON-GRADE, UNLESS NOTED OTHERWISE. PROVIDE 6" TAPED LAPS, MINIMUM.

GENERAL MASONRY NOTES:

THESE NOTES PROVIDE MINIMUM STRUCTURAL REQUIREMENTS. REFER TO ARCHITECTURAL DRAWINGS AND SPECIFICATIONS FOR REQUIREMENTS OTHER THAN STRUCTURAL

2. MASONRY CONSTRUCTION SHALL CONFORM TO THE FOLLOWING: FLORIDA BUILDING CODE. REFER TO SHEET TO.0 FOR CURRENT CODE REFERENCE. BUILDING CODE REQUIREMENTS FOR MASONRY STRUCTURES - ACI 530 SPECIFICATIONS FOR MASONRY STRUCTURES - ACI 530.1

MATERIALS:

1. CONCRETE BLOCK: MODULAR UNITS, NORMAL WEIGHT (UNLESS NOTED OTHERWISE), CONFORMING TO ASTM C90, WITH A MINIMUM UNIT COMPRESSIVE STRENGTH OF 1900 PSI, BASED ON THE NET UNIT AREA.

DAJED ON THE NET UNIT AREA.

MORTAR: TYPE 'M' OR 'S', CONFORMING TO ASTM C270.
 MASONRY GROUT FOR FILLED CELLS: CONFORM TO ASTM C476. MINIMUM COMPRESSIVE

STRENGTH AT 28 DAYS SHALL BE 3000 PSI. SLUMP: 9" +/- 1".

4. HORIZONTAL JOINT REINFORCEMENT: GALVANIZED, LADDER-TYPE, WITH 9 GAGE SIDE AND CROSS RODS. PROVIDE PRE-FABRICATED CORNER AND TEE SECTIONS AT ALL INTERSECTIONS.

EXECUTION:

1. NET AREA COMPRESSIVE STRENGTH OF MASONRY CONSTRUCTION (F'm) SHALL BE 1500 PSI

2. PROVIDE HORIZONTAL JOINT REINFORCEMENT, UNLESS NOTED OTHERWISE, AT 16" O/C
VERTICALLY. PROVIDE ADDITIONAL REINFORCEMENT ABOVE AND BELOW ALL
OPENINGS, EXTENDING 2'-0" BEYOND EACH SIDE OF OPENING. PROVIDE
STANDARD DOVETAIL ANCHORS TO SECURE MASONRY TO ABUTTING CONCRETE

3. PROVIDE MINIMUM BEARING OF 8" ON MASONRY FOR BEAMS, LINTELS OR BASEPLATES.

BEARING SHALL BE ON SOLID BLOCKS, OR HOLLOW BLOCKS FILLED SOLID, FOR A
LENGTH OF 2 x BEARING LENGTH AND DEPTH EQUAL TO THE BEARING LENGTH.

4. UNLESS NOTED OTHERWISE, PROVIDE A CONTINUOUS 'KNOCK-OUT' COURSE, FILLED SOLID WITH 3000 PSI CONCRETE, AT THE TOP OF ALL LOAD BEARING MASONRY WALLS.

5. IN HOLLOW MASONRY EXTERIOR WALLS PROVIDE REINFORCED VERTICAL FILLED CELLS WHERE SHOWN ON PLAN. AS A MINIMUM REQUIREMENT, PROVIDE 1 #5 VERTICAL BAR AT ALL CORNERS, JAMBS OF OPENINGS AND AT 4'-0" C/C, MAXIMUM. FILLED CELLS SHALL BE GROUTED SOLID IN MAXIMUM LIFTS OF 12'-0" HEIGHT. PROVIDE CLEANOUT / INSPECTION HOLES AT THE BOTTOM OF ALL FILLED CELLS. AS AN ALTERNATE TO GROUT, FILLED CELLS MAY BE PLACED WITH 3000 PSI CONCRETE WITH A SLUMP OF 9" +/- 1". MORTAR JOINTS SHALL BE FULLY BEDDED AT ALL FILLED CELLS.

6. AT SILLS OF WINDOW OPENINGS IN LOAD-BEARING MASONRY WALLS, PROVIDE 8" x 8"
KNOCKOUT COURSE, POURED SOLID AND REINFORCED WITH 1 #5 HORIZONTAL
BAR, TYPICAL UNLESS NOTED OTHERWISE ON PLAN OR DETAILS.

7. PROVIDE VERTICAL CONTROL JOINTS IN MASONRY AS SHOWN ON THE ARCHITECTURAL DRAWINGS.

CONCRETE NOTES:

1. ALL CONCRETE MATERIALS, BATCHING AND WORKMANSHIP SHALL CONFORM TO THE FOLLOWING:

FLORIDA BUILDING CODE. REFER TO SHEET TO.0 FOR CURRENT CODE REFERENCE.

ACI 301: SPECIFICATIONS FOR STRUCTURAL CONCRETE FOR BUILDINGS.

ACI 318: BUILDING CODE REQUIREMENTS FOR REINFORCED CONCRETE

ASTM C94: READYMIX CONCRETE.

2. FORMWORK, SHORING AND RESHORING:

1.1. DESIGN:

THE STRUCTURAL ADEQUACY OF THE DESIGN AND CONSTRUCTION OF ALL FORMWORK, SHORING AND RE-SHORING IS THE RESPONSIBILITY OF THE CONTRACTOR. THE DESIGN OF ALL FORMWORK, SHORING AND RE-SHORING FOR ALL ELEVATED FRAMED CONCRETE SHALL BE CARRIED OUT BY A FLORIDA REGISTERED PROFESSIONAL ENGINEER, RETAINED BY THE CONTRACTOR. REVIEW BY THE ENGINEER OF RECORD OF ANY DRAWINGS OR CONSTRUCTION OF FORMWORK, SHORING OR RE-SHORING IS FOR GENERAL LAYOUT AND EFFECTS ON THE COMPLETED BUILDING STRUCTURE ONLY.

1.2. REMOVAL OF FORMWORK:

DO NOT REMOVE FORMWORK FOR CONCRETE SUPPORTING ITS OWN WEIGHT AT ANY
TIME PRIOR TO CONCRETE REACHING A PROVEN COMPRESSIVE STRENGTH OF 75% OF
THE SPECIFIED 28 DAY STRENGTH. RESHORING INSTALLATION TO PROCEED
IMMEDIATELY FOLLOWING THE REMOVAL OF SHORING. PROPOSED SCHEDULE FOR
REMOVAL OF SHORING/RESHORING TO BE SUBMITTED TO THE ENGINEER FOR REVIEW.

λλ ΔΤΕΡΙΔΙ

1. CONCRETE: MINIMUM COMPRESSIVE STRENGTH(S) FOR CONCRETE SHALL BE AS NOTED ON THE STRUCTURAL PLANS. SLUMP: 4" +/- 1". IN ALL CONCRETE PROVIDE A WATER REDUCING ADMIXTURE CONFORMING TO ASTM C260; ALL OTHER ADMIXTURES SHALL CONFORM TO ASTM C494 AND SHALL BE USED IN STRICT ACCORDANCE WITH THE MANUFACTURERS' DIRECTIONS.

2. SUBMIT MIX DESIGN(S) FOR REVIEW BY THE ENGINEER OF RECORD A MINIMUM OF 7 DAYS PRIOR TO INITIAL CONCRETE POUR.

3. REINFORCING STEEL: DEFORMED BARS, CONFORMING TO ASTM A615, WITH A MINIMUM YIELD STRENGTH OF 60 KSI.

4. POLYPROPYLENE FIBER REINFORCEMENT: "FIBERMESH" BY FIBERMESH, INC.

EXECUTION:

1. REINFORCING STEEL SHALL BE DETAILED, FABRICATED, PLACED AND SUPPORTED TO CONFORM WITH THE ACI DETAILING MANUAL: ACI SP-66.

2. MINIMUM REINFORCING STEEL LAP SPLICE LENGTH, UNLESS NOTED OTHERWISE, IS 36 x BAR

3. POUR STRUCTURAL CONCRETE WITHIN THE FOLLOWING TOLERANCES:

VARIATION FROM PLUMB: 1/4" IN 10'-0"

VARIATION FROM LEVEL IN TOPS OF SLABS, SOFFITS OF SLABS, BEAM SOFFITS: 1/8" IN 10'-0"

VARIATION FROM CONSPICIOUS LINES AT LINTELS. SILLS. PARAPETS. GROOVES, ETC.: 1/4"

VARIATION FROM CONSPICUOUS LINES AT LINTELS, SILLS, PARAPETS, GROOVES, ETC.: 1/4"
IN ANY BAY VARIATION OF BUILDING LINES, COLUMN CENTERLINES, WALLS OR
PARTITIONS FROM PLAN LOCATION:

1/4" IN BAY OF 20' MAX; 1/2" IN BAY OF 40' MAX

VARIATION IN SIZE OF WALL OR FLOOR OPENINGS: +1/2", -0"

VARIATION IN CROSS-SECTION DIMENSIONS:

BEAMS AND COLUMNS: +1/2", -1/4"

SLABS AND WALLS: +1/4", -0"

VARIATION FOOTINGS AND PILECAPS:

PLAN DIMENSIONS: +2", -1/2"

THICKNESS: -0"

VARIATION IN STAIRS: RISE: +/- 1/8"; TREAD: +/- 1/4"

4. MINIMUM CONCRETE COVER TO REINFORCING STEEL, UNLESS NOTED ON DRAWINGS:

EXPOSED TO EARTH OR WEATHER: 1-1/2"

INTERIOR: SLABS AND WALLS: 1 BEAMS AND COLUMNS: 1-1/2"

5. CONSTRUCTION JOINTS: THE LOCATION OF ALL CONSTRUCTION JOINTS, UNLESS SHOWN ON THE DRAWINGS, IN CONCRETE WALLS, SLABS AND BEAMS SHALL BE APPROVED BY THE ENGINEER, PRIOR TO CONSTRUCTION. JOINTS IN SLABS SHALL BE PERPENDICULAR TO THE SPAN, AT MID-SPAN, WITH VERTICAL BULKHEADS. UNLESS NOTED OTHERWISE CONCRETE WALL REINFORCEMENT IS BASED ON VERTICAL CONSTRUCTION JOINT SPACING OF 30'-0", MAX. BEAMS SHALL BE CONSTRUCTED WITH NO HORIZONTAL CONSTRUCTION JOINTS.

6. INSERTS, SLEEVES, CONDUITS, FASTENERS, ETC, WHERE REQUIRED BY THE DOCUMENTS, SHALL BE INSTALLED SO AS NOT TO IMPAIR THE INTEGRITY OF THE STRUCTURE, AND IN A MANNER WHICH WILL NOT REQUIRE THE BENDING, CUTTING OR DISPLACEMENT OF THE REINFORCEMENT. PLACE CONDUIT IN SLABS ABOVE THE BOTTOM REINFORCEMENT, BELOW THE TOP REINFORCEMENT, OF DIAMETER LESS THAN 1/3 x THE SLAB THICKNESS, SPACED AT LEAST 3 DIAMETERS C/C. MINIMUM COVER SHALL BE 1".

7. FOR READYMIX CONCRETE THE MAXIMUM TIME PERMITTED BETWEEN BATCHING AND DEPOSITING IN THE FORMWORK IS 90 MINUTES. CONCRETE NOT PLACED WITHIN THIS TIME LIMIT SHALL BE REJECTED.

8. THE ADDITION OF MIX WATER AT THE SITE TO INCREASE THE CONCRETE SLUMP SHALL NOT BE ALLOWED AND SHALL BE CAUSE FOR REJECTION OF THAT BATCH OF CONCRETE.

9. THE CONTRACTOR SHALL ARRANGE FOR CONCRETE TESTING BY AN INDEPENDENT TESTING

LAB IN ACCORDANCE WITH STANDARD BUILDING CODE / ACI 318 REQUIREMENTS.

10. OPENINGS OR FASTENERS REQUIRED AFTER CONCRETE PLACEMENT SHALL BE INSTALLED ONLY WITH THE APPROVAL OF THE ENGINEER.

11. FINISHES: REFER TO ARCHITECTURAL DRAWINGS AND SPECIFICATIONS. CONFORM TO ACI 302.

12. REPAIR / DEFECTIVE WORK: CUT OUT AND PATCH HONEY-COMBED AREAS IN AN APPROVED MANNER. FILL ALL HOLES FROM FORM-TIES AND SEPARATORS.

PRE-FABRICATED WOOD TRUSS NOTES

1. TRUSSES, BRACING, BRIDGING AND TRUSS-TO-TRUSS CONNECTORS SHALL BE DESIGNED BY THE TRUSS MANUFACTURER TO SAFELY SUPPORT THE DESIGN LOADS GIVEN ON PLANS

AND IN GENERAL NOTES, ABOVE.

TOTAL DEAD LOAD + LIVE LOAD = 55 PSF, MINIMUM, FOR ROOF TRUSSES:

TOTAL DEAD LOAD + LIVE LOAD = 55 PSF, MINIMUM, FOR ROOF TRUSSES: TOP CHORD: DL = 25 PSF; LL = 20 PSF

BOTTOM CHORD: DL = 10 PSF; LL = 0 PSF
WIND LOAD SHALL BE CALCULATED IN ACCORDANCE WITH THE FLORIDA BUILDING
CODE. REFER TO SHEET TO.0 FOR CURRENT CODE / ASCE 7-16. (REFER TO
GENERAL NOTES ON THIS SHEET FOR WIND LOAD DESIGN CRITERIA) TOTAL DEAD LOAD

SHALL NOT EXCEED 10 PSF FOR CALCULATION OF NET WIND UPLIFT FORCES AND

REACTIONS. LIVE LOAD DEFLECTION SHALL NOT EXCEED SPAN / 360.

2. THE STRUCTURE HAS BEEN DESIGNED BASED ON THE TRUSS LAYOUT SHOWN ON THE STRUCTURAL DRAWINGS. ANY DEVIATIONS FROM THAT LAYOUT SHALL BE BROUGHT TO THE ATTENTION OF THE ENGINEER-OF-RECORD FOR REVIEW AND SHALL BE CLEARLY

FLAGGED ON THE SHOP DRAWINGS.

3. SUBMIT SHOP DRAWINGS FOR REVIEW BY THE ENGINEER OF RECORD PRIOR TO FABRICATION OR ERECTION OF WOOD TRUSSES. AS A MINIMUM, SHOP DRAWINGS SHALL INDICATE REQUIREMENTS FOR BEARING, LATERAL BRACING AND ANCHORAGE. INDICATE SIZE, SPECIES AND STRESS GRADE OF LUMBER; AND, LOCATION, SIZE AND TYPE OF CONNECTORS. SHOW SPAN, PITCH, CONFIGURATION AND SPACING OF EACH TRUSS TYPE. SHOP DRAWINGS SHALL BEAR THE SIGNATURE AND SEAL OF THE FLORIDA-REGISTERED PROFESSIONAL ENGINEER RESPONSIBLE FOR THE DESIGN OF THE

4. BRACE TRUSS CHORD AND WEB MEMBERS IN ACCORDANCE WITH THE TRUSS SHOP DRAWINGS. NOTE THAT ADDITIONAL BRACING IS REQUIRED AT TRUSS BOTTOM CHORDS WHERE A RIGID CEILING DIAPHRAGM IS NOT ATTACHED DIRECTLY TO THE TRUSSES.

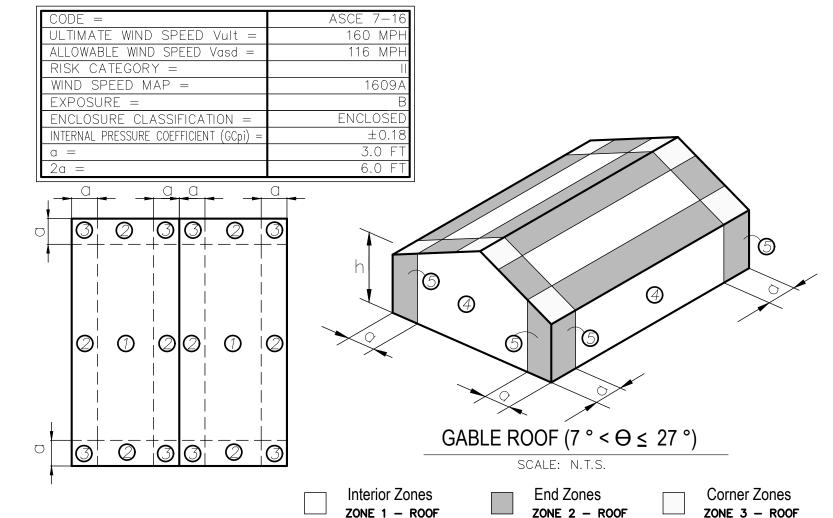
5. DO NOT CUT, NOTCH OR DRILL TRUSS MEMBERS WITHOUT WRITTEN APPROVAL OF THE TRUSS

6. REMOVE AND REPLACE DAMAGED TRUSSES. REPAIR DAMAGED TRUSSES ONLY WITH THE WRITTEN APPROVAL AND DIRECTION OF THE TRUSS DESIGN ENGINEER. SUBMIT COPIES OF SUCH APPROVAL TO THE ENGINEER-OF-RECORD FOR REVIEW BEFORE PROCEEDING.

7. CONNECT ROOF TRUSSES TO SUPPORTING FRAMING WITH APPROVED HURRICANE ANCHORS IN ACCORDANCE WITH THE FOLLOWING: TRUSS TO TRUSS CONNECTORS SHALL BE DESIGNED BY THE TRUSS MANUFACTURER. EACH TRUSS SHALL BE ANCHORED TO SUPPORTING STRUCTURAL FRAMING IN ACCORDANCE WITH THE TRUSS ANCHORAGE SCHEDULE AND /OR DETAILS PROVIDED ON THE STRUCTURAL DRAWINGS. THE ANCHOR DESIGN IS BASED UPON THE TRUSS LAYOUT SHOWN ON THE STRUCTURAL DRAWINGS. NOTIFY THE ENGINEER OF RECORD OF ANY DISCREPANCIES.

WIND LOAD SCHEDULE SCHEDULE OF COMPONENTS AND CLADDING LOADS TRIBUTARY AREA IN (PRESSURE) OUT (PRESSURE) ZONE ZONE DESCRIPTION (+ PSF) (SF) (- PSF) ESS THAN : 13.98 ROOF INTERIOR ZONE 20 - 10012.95 21.18 MORE THAN 100 9.87 LESS THAN 2 13.98 38.66 ROOF, EDGE ZONE 20 - 100 MORE THAN 100 9 87 28.37 ROOF, OVERHANG, EDGE ZONE MORE THAN 100 48.94 LESS THAN : ROOF, CORNER ZONE 53.67 44.83 MORE THAN 1 LESS THAN 20 79.79 ROOF, OVERHANG 20 - 100 CORNER ZONE MORE THAN 100 LESS THAN : WALL, INTERIOR ZONE 23.03 MORE THAN 100 LESS THAN WALL, EDGE ZONE 30.43 MORF THAN 1

NOTE: WIND PRESSURES SHOWN ARE BASED ON Vasd



ZONE 4 - WALL

ZONE 5 - WALL

DEL VESCOVO

ARCHITECTURE & INTERIOR DESIGN

451 North Orange Avenue, Sarasota, Fl. 34236 tel: 941.321.9507 email: Timothy@DelDesign.com url: www.DelDesign.com FLORIDA LICENSE: AA—26002369

ROJECT

10

NEW CONSTRUCTION

BROADWAY DUPLEX

3825 BROADWAY CIRCLE FORT MYERS, FL 33901

OWNED.

PROJECT NUMBER: 22-73

APPROVAL

SIGN AND DATE BELOW FOR APPROVAL TO MOVE FROM [CONSTRUCTION DOCUMENT] PHASE TO [CONSTRUCTION ADMINISTRATION] PHASE

Date

Approval Signature

Printed Name

CONSULTANTS



DRAWINGS

CONSTRUCTION DOCUMENT

NOT ISSUED FOR CONSTRUCTION

Revisions

No. Date Description

SCALE AS NOTED

DRAWN BY

CHECKED BY

PERMIT SUBMISSION

OCT 24, 2023
SHEET TITLE

STRUCTURAL NOTES

SEAL

SO.

SHEET NUMBER

I PLOT DATE

Copyright Del Vescovo Design Group, Inc. All Rights Reserved 2023

THE DESIGN OF THE UNITED AND SPECIFIED ON THESE PLANS WITHOUT THE EVENT OF THE DESIGNER ON THESE PLANS WITHOUT THE EVENT OF THE DESIGNER SHALL BUT CONTRACT ONLY. ANY CHANGES TO THESE PLANS WITHOUT THE EVENT OF THE DESIGNER SHALL BUT CONTRACT ONLY. ANY CHANGES TO THESE PLANS WITHOUT THE EVENT OF THE DESIGN GROUP, INC., AND SHALL BE RETURNED IN THE EVENT OF THE DESIGN GROUP IN THE EVENT OF THE DE

